



DYNAMIC SOLUTIONS INNOVATION

Since 1984 Digger
Specialties, Inc. (DSI) has
been manufacturing
quality products for the
fence and building
products industry.

At DSI we are continually working to provide solutions through innovative product development and design to bring the best products to our customers, the marketplace and the home owner.

Polyvinyl Fence Systems offers privacy, semi-privacy, picket, ornamental, and post & rail designs.



Digger Specialties, Inc. is proud to offer one of the strongest warranties in the industry. Our Aluminum Lifetime Limited Warranty and our Vinyl Transferrable Lifetime Limited Warranty demonstrates our faith in our product and our commitment to you.

Visit diggerspecialites.com to view and register a DSI warranty.



Digger Specialties, Inc. is proud to be an American company manufacturing quality American made products at our plants in Indiana, North Carolina, Georgia, and Missouri.



COMMITTED TO THE ENVIRONMENT AND OUR COMMUNITY

DSI is proud to be an environmentally aware company that continues to update our practices to reduce our carbon footprint. DSI consistently recycles our cardboard, wood, steel banding, zinc die cast, and heat shrink scrap. DSI also utilizes both aluminum and vinyl extrusions that contain recycled content.

DSI is pleased to support our community by outsourcing a portion of our packaging functions to a local company that provides meaningful employment to individuals with disabilities.




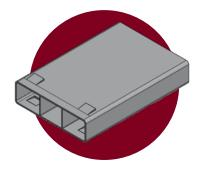
TABLE OF CONTENTS

| Features & Benefits | 2 |
|-------------------------|---------|
| Colors | 3 |
| Privacy Fence | 4 - 7 |
| Semi-Privacy Fence | 8 – 9 |
| Designer Fence | 10 – 11 |
| Picket Fence | 12 - 13 |
| Ornamental Fence | 14 |
| Post & Rail Fence | 15 |
| Gates and Gate Hardware | 16 - 20 |
| Accessories | 21 |

FEATURES & BENEFITS

Notched Rails and Snap Buttons

Our Notched Rails and Snap Button systems lock rails into place providing a sturdy, durable rail for your fence.




Low Maintenance

Polyvinyl Fence offers a low maintenance solution to your outdoor living area. Both our vinyl and aluminum are easy to clean and maintain and both come with a weathering warranty.



Matching Walk Gates

All our Polyvinyl Fence styles have matching aluminum reinforced walk gates to accent your fence. Gates are available in both single and double gate options.



Lifetime Limited Warranty

DSI offers one of the best warranties in the industry. All Polyvinyl Fence products are covered by either our Aluminum Lifetime Limited Warranty or our Vinyl Transferrable Lifetime Limited Warranty offering you peace of mind in your investment.



Pool Code Approved



Polyvinyl Fence combines safety with style. Fence models marked with this symbol

comply with ASTM F2409 and 1908 pool codes for height and spacing. Always check with your local building code authority as local codes may differ.



VINYL COLORS

DSI Vinyl Products are available in six colors. Our Mocha, Antique Beige, Cottage Grey, and Sienna colors are available for **select** products. Please see individual product pages for availability.

Colors shown are a close representation of the true color. Please consult actual samples for accurate colors.

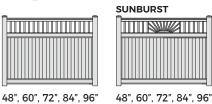


*Note: The Mocha color shown above is slightly different than the Mocha Color for Tri-Max and Tri-Max with Spindle Topper. Please consult actual samples.

















Polyvinyl Privacy Fence offers privacy and security for your outdoor living space while offering styles and colors to enhance your yard. Whether you are protecting your family and pets or creating a secluded space for your pool our Privacy Fence will ensure your outdoor living space is safe and beautiful.









*Note: The Mocha color for Tri-Max and Tri-Max with Spindle Topper is slightly different than the Mocha color for other styles. Please consult actual samples.

60", 72", 84"



PRIVACY STYLES





PRIVACY STYLES



SPECIFICATIONS

| Styles | Infill Colors | Heights | Racking | Section Width | Vertical Size | Rails | Post Size | Standard Post Cap |
|------------------------------------|---|--|--|--|--|---|--------------|----------------------|
| Superior | White Tan | 48", 60", 72" 84", 96" w/Aluminum Reinforced Mid-Rail | 2" Standard Optional 7° Rackable Section (12" per 8' Section) | 8' Per Ft. Section Widths Available | 7/8" x 11.28" Snap Lock Tongue & Groove | 1-3/4" x 5-1/2" Aluminum Reinforced Bottom Rail | 5" x 5"* | Flat Cap |
| Superior II | White Tan Mocha | 48", 60", 72" 84", 96" w/Aluminum Reinforced Mid-Rail | 2" Standard Optional 7° Rackable Section (12" per 8' Section) | 8' Per Ft. Section Widths Available | 7/8" x 11.28" Snap Lock Tongue & Groove | 2"x 7" Aluminum Reinforced Bottom Rail | 5" x 5" | Flat Cap |
| | Antique Beige Cottage Grey Sienna | 48", 60", 72" | 10" Standard | 8' Per Ft. Section Widths Available | 7/8" x 6" Tongue & Groove | 2" x 7" Aluminum Reinforced Bottom Rail | 5" x 5" | Flat Cap |
| Majestic | White Tan | 48", 60", 72" 84", 96" w/Aluminum Reinforced Mid-Rail | 2" Standard Optional 7° Rackable Section (12" per 8' Section) | 8' Per Ft. Section Widths Available | 7/8" x 11.28" Snap Lock Tongue & Groove 1-7/8" Diagonal Lattice | 1-3/4" x 5-1/2" Aluminum Reinforced Bottom Rail | 5" x 5"* | Flat Cap |
| Kingston | White Tan | 48", 60", 72" 84", 96" w/Aluminum Reinforced Mid-Rail | 2" Standard Optional 7° Rackable Section (12" per 8' Section) Sunburst does not rack | 8' Per Ft. Section Widths Available | 7/8" x 11.28" Snap Lock Tongue & Groove 1-3/8" Square Spindle Accent w/3-1/2" Spacing | 1-3/4" x 5-1/2" Aluminum Reinforced Bottom Rail | 5" x 5"* | Flat Cap |
| Tri-Max | White Tan Mocha | 48", 60", 72" 84", 96" w/Aluminum Reinforced Mid-Rail | 2" Standard Optional 7° Rackable Section (12" per 8' Section) | 8' | 1/2" x 7.5" Interlocking Tongue & Grove | 1-1/2" x 5-1/2" Aluminum Reinforced Bottom Rail | 5" x 5"* | Flat Cap |
| Tri-Max II | White Tan Mocha | 48", 60", 72" 84", 96" w/Aluminum Reinforced Mid-Rail | 10" Standard | 8' | 7/8" x 6" Tongue & Groove | 1-1/2" x 5-1/2" Aluminum Reinforced Bottom Rail | 5" x 5"* | Flat Cap |
| Tri-Max w/Spindle Topper | White Tan Mocha | 60", 72" 84" w/Aluminum Reinforced Mid-Rail | 2" Standard Optional 7° Rackable Section (12" per 8' Section) | 8' | 1/2" x 7.5" Interlocking Tongue & Groove 7/8" x 1-1/2" Spindle Accent w/4-1/8" Spacing | 1-1/2" x 5-1/2" Aluminum Reinforced Bottom Rail | 5" x 5"* | Flat cap |
| Tri-Max II w/Lattice Topper | White Tan | 72" | 10" Standard | 8' | 7/8" x 6" Tongue & Groove | 1-1/2" x 5-1/2" Aluminum Reinforced Bottom Rail | 5" x 5" | Flat cap |

^{*}Aluminum Stiffeners Required in All Line & End Posts for 84" & 96" Heights.



Reinforced Bottom Rail Prevents Sagging on Superior, Majestic, and Kingston



Bottom Rail Aluminum I-Beam Reinforcement Prevents Sagging on Superior II and all Tri-Max models



Kingston with Sunburst Gate Option

DESIGNER

NARROW VERTICALS



48", 60", 72" with 6" Verticals





48", 60", 72" with 11.28" Verticals

SPECIFICATIONS

| Style | Colors | Heights | Racking | Section Width | Vertical Size | Rails | Post Size | Standard Post Cap |
|----------|---|---------------|--|--|---|-----------------|--------------|----------------------|
| Designer | White Tan Mocha | 48", 60", 72" | 2" Standard Optional 7° Rackable Section (12" per 8' Section) | 8' Per Ft. Section Widths Available | 7/8" x 11.28" Snap Lock Tongue & Groove | 1-1/4" x 5-1/2" | 3" x 5" | Flat Cap |
| | Antique Beige Cottage Grey Sienna | 48", 60", 72" | 10" Standard | 8' Per Ft. Section Widths Available | 7/8" x 6" Tongue & Groove | 1-1/4" x 5-1/2" | 3" x 5" | Flat Cap |



Designer Fence offers the privacy of a vinyl infill with the durability and aesthetics of a powder coated aluminum fence. The aluminum frame of Designer Fence is available in 12 standard AAMA 2604 colors and six vinyl infill colors. Designer Fence is a perfect way to protect your pool, hot tub, patio and yard.

ALUMINUM FRAME AND COMPONENT COLORS



IN-FILL COLORS





Line and End Post Cap




Corner Post Cap



Posts and Rails can be ordered separately for use with your own in-fill

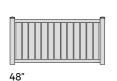
SEMI-PRIVACY

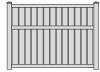




48". 60". 72"





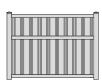


60", 72"









60", 72"



Dynasty Aluminum Reinforced Bottom Rail



Prestige and Princeton Aluminum Reinforced Bottom Rail



Our Semi-Privacy fence provides the same security as our privacy fence while allowing airflow through your fence. Our Semi-Privacy fence is available in three different styles to provide the perfect mix of style and seclusion for your outdoor space. Each of our Semi-Privacy fence styles are Pool Code approved.

SPECIFICATIONS


| Style | Heights | Racking | Section Width | Vertical Size | Rails | Post Size | Standard Post Cap |
|-----------|---------------|-------------|---|---|---|--------------|----------------------|
| Dynasty | 48", 60", 72" | 3" Standard | 8' Per Ft. Section Widths Available | 7/8" x 6" Verticals w/15/16" Spacing 1-7/8" Diagonal Lattice | 1-3/4" x 5-1/2" Aluminum Reinforced Bottom Rail | 5" x 5" | Flat Cap |
| Prestige | 48", 60", 72" | 3" Standard | 8' Per Ft. Section Widths Available | 7/8" x 6" Verticals w/7/8" Spacing | 1-3/4" x 3-1/2" Aluminum Reinforced Bottom Rail | 5" x 5" | Flat Cap |
| Princeton | 48", 60", 72" | 4" Standard | 8' Per Ft. Section Widths Available | 7/8" x 6" & 7/8" x 1-1/2" Alternating Verticals w/1-1/16" Spacing | 1-3/4" x 3-1/2" Aluminum Reinforced Bottom Rail | 5" x 5" | Flat Cap |





PICKET







48", 60", 72"








Straight 48", 60", 72"



Concave 48", 60", 72"



Convex 48", 60", 72"





Straight 36", 42", 48"




Concave 36", 42", 48"




There is nothing more Americana then a white Picket Fence. Polyvinyl Picket Fence provides a decorative boundary for your yard without blocking your view. Picket Fences are a stylish addition to both your front and back yards.

SPECIFICATIONS


| Style | Heights | Racking | Section Width | Vertical Size | Rails | Post Size | Standard Post Cap |
|------------------|---------------|--------------|---|---|---|--------------|----------------------|
| Good Neighbor | 36", 42", 48" | | 8′ | 7/8" x 3" Pickets w/2-15/16" Spacing | 1-3/4" x 3-1/2" Aluminum Reinforced Bottom Rail | 4" x 4" | Flat Cap |
| Remington | 48", 60", 72" | 6" Standard | 8' Per Ft/In Section Widths Available | 1-3/8" x 1-3/8" Pickets w/1-15/16" Spacing | 1-3/4" x 3-1/2" Aluminum Reinforced Bottom Rail | 5" x 5" | Trim Cap |
| Sterling | 36", 42", 48" | 24" Standard | 6' Per Ft/In Section Widths Available | 7/8" x 3" Pickets w/1-3/4" Spacing | 1-3/4" x 3-1/2" | 4" x 4" | Gothic Cap |
| Supreme | 48", 60", 72" | 24" Standard | 8' Per Ft/In Section Widths Available | 7/8" x 3" Pickets w/1-11/16" Spacing | 1-1/2" x 5-1/2" | 5" x 5" | Gothic Cap |



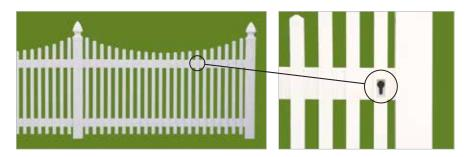
Good Neighbor Bottom Rail H-Channel Aluminum Reinforcement




Good Neighbor Notched Pickets



Good Neighbor Hidden Screw Top Rail Support Center Picket



Patented Hidden Picket Attachment For Supreme and Sterling Picket Fencing (Internal View) No Unsightly Screws or Cap Plugs



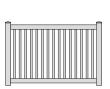
Supreme and Sterling Dog Ear Picket Cap

ORNAMENTAL


The timeless beauty of our ornamental vinyl fence designs adds a touch of elegancy to your yard. Both Colonial and Good Neighbor styles add security to both your front and back yard while offering a stylish addition to your home.







36", 42", 48", 50-1/2"



60". 72"

NOTE: Bottom Rail Aluminum Reinforced for 50 ½", 60", and 72" Colonial Heights



36", 42", 50-1/2"

SPECIFICATIONS

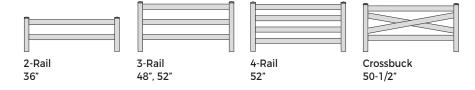
| Style | Heights | Racking | Section Width | Vertical Size | Rails | Post Size | Standard Post Cap |
|--------------------------|---------------------------|-------------|---|---|---|--------------|----------------------|
| Colonial | 36", 42", 48", 50-1/2" | 6" Standard | 6' Per Ft. Section Widths Available | 7/8" x 1-1/2" Verticals w/2-15/16" Spacing | 1-3/4" x 3-1/2" | 4" x 4" | Flat Cap |
| | 60", 72" | 3" Standard | 6' Per Ft. Section Widths Available | 7/8" x 1-1/2" Verticals w/2-15/16" Spacing | 1-3/4" x 3-1/2" | 4" x 4" | Flat Cap |
| Good Neighbor Yard | 36", 42", 50-1/2" | 6" Standard | 8' | 7/8" x 1-1/2" Verticals w/3-11/16" Spacing | 1-3/4" x 3-1/2" Aluminum Reinforced Bottom Rail | 4" x 4" | Flat Cap |



POST & RAIL

Post and Rail fence offers simplicity and open design for your landscape. Polyvinyl Post and Rail fence includes 2, 3, and 4 rail styles as well as the Crossbuck style.





SPECIFICATIONS

| Style | Heights | Section Width | Rails | Rail Spacing | Post Length | Post Size | Standard Post Cap |
|-----------|-----------------|------------------|----------------------------|------------------|----------------------------------|-----------------|----------------------|
| 2-Rail | 36" | 8' | 1-1/2" x 5-1/2" | 10-1/2" | 5′, 5-1/2′ | 5" x 5" | Flat Cap |
| 3-Rail | 48", 52" 52" | 8' | 1-1/2" x 5-1/2" 2" x 6" | 10-1/2" | 6-1/2′, 7′, 7-1/2′ 7′, 7-1/2″ | 5" x 5" 5" x 5" | Flat Cap |
| 4-Rail | 52" 52" | 8' | 1-1/2" x 5-1/2" 2" x 6" | 6-1/2" 6-1/2" | 7', 7-1/2' 7', 7-1/2' | 5" x 5" 5" x 5" | Flat Cap |
| Crossbuck | 50-1/2" | 8' | 1-1/2" x 5-1/2" | | 7′ | 5" x 5" | Flat Cap |


STANDARD GATES

WALK GATES

| | | Sing | gle Gat | e Open | ing Wic | iths | Dou | ble Gat | e Opei | ning Wi | dths |
|--------------|--|----------|----------|----------|----------|----------|----------|----------|--------|----------|------|
| | Gate Style | 36" | 42" | 48" | 60" | 72" | 72" | 84" | 96" | 120″ | 144" |
| | Designer | ~ | ~ | ~ | ~ | ~ | / | ~ | ~ | v | ~ |
| | Kingston | / | ~ | ~ | / | ~ | / | / | ~ | ~ | ~ |
| | Majestic | • | • | ~ | • | • | / | • | ~ | / | ~ |
| | Superior | / | / | • | / | • | / | / | • | / | ~ |
| Privacy | Superior II | / | / | • | / | • | ~ | / | • | ~ | ~ |
| | Tri-Max | ~ | • | • | / | • | • | / | • | ~ | ~ |
| | Tri-Max II | ~ | ~ | ~ | • | ~ | ~ | • | ~ | ~ | ~ |
| | Tri-Max w/Spindle Topper | ~ | ~ | ~ | ~ | | ~ | ~ | ~ | ~ | |
| | Tri-Max II w/Lattice Topper | ~ | ~ | ~ | ~ | ~ | ~ | ~ | ~ | ~ | • |
| acy | Dynasty | / | / | / | / | ~ | ~ | / | ~ | ~ | ~ |
| Semi-Privacy | Prestige | / | / | / | / | ~ | / | / | ~ | / | ~ |
| Sel | Princeton | / | ~ | ~ | ~ |
| | Good Neighbor | | | / | / | ~ | | | ~ | ~ | ~ |
| Picket | Remington | / | / | / | / | ~ | / | / | ~ | ~ | ~ |
| Pic | Sterling | / | / | ~ | / | ~ | / | / | ~ | ~ | ~ |
| | Supreme | ~ | ~ | ~ | ~ | ~ | ~ | ~ | ~ | ~ | ~ |
| nental | Colonial | / | / | ~ | / | ~ | / | / | ~ | ~ | ~ |
| Ornamental | Good Neighbor Yard | ~ | ~ | ~ | ~ | ~ | ~ | ~ | ~ | ~ | ~ |



Aluminum Reinforced Frame



Removable Center Post is Recommended on Double Gates.



Each of our Polyvinyl fence styles have optional matching walk gates. All walk gates include an aluminum reinforced frame. Walk gates come in both single and double width styles allowing for a variety of options.


POST & RAIL GATES

Single Gate Opening Widths

| • | | • | _ | | | | | | | | | |
|------------|---|----------|-------|----------|----------|----------|-------|----------|-------|----------|-------|----------|
| Cata Chala | 4 | 8″ | 72" | | 96″ | | 120″ | | 144" | | 192″ | |
| Gate Style | Vinyl | Aluminum | Vinyl | Aluminum | Vinyl | Aluminum | Vinyl | Aluminum | Vinyl | Aluminum | Vinyl | Aluminum |
| 2-Rail | ~ | ~ | ~ | ~ | ~ | ~ | ~ | ~ | | ~ | | ~ |
| 3-Rail | ~ | ~ | ~ | ~ | ~ | V | ~ | V | | V | | ~ |
| 4-Rail | ~ | ~ | ~ | ~ | ~ | V | ~ | V | | V | | ✓ |
| Crossbuck | Gates not available in Crossbuck style. See 4-Rail. | | | | | | | | | | | |

Double Gate Opening Widths


| Gate Style | 96″ | | 144" | | 192″ | | 240" | | 288" | | 384" | |
|------------|----------|---|-------|----------|----------|----------|----------|----------|-------|----------|-------|----------|
| Gate Style | Vinyl | Aluminum | Vinyl | Aluminum | Vinyl | Aluminum | Vinyl | Aluminum | Vinyl | Aluminum | Vinyl | Aluminum |
| 2-Rail | ~ | ~ | ~ | ~ | ✓ | ✓ | ✓ | ~ | | ~ | | ~ |
| 3-Rail | ~ | V | ~ | V | ~ | / | ~ | / | | V | | / |
| 4-Rail | / | V | ~ | V | ~ | ~ | ~ | ~ | | ~ | | V |
| Crossbuck | | Gates not available in Crossbuck style. See 4-Rail. | | | | | | | | | | |



Aluminum Reinforced Frame



ALUMINUM FRAME GATES





DSI offers both Welded Aluminum Frame Gates and Adjustable Aluminum Frame Gates. These gates have a Powder Coated Aluminum Frame and vinyl in-fills designed for strength and durability.

ADJUSTABLE ALUMINUM FRAME GATES



| Gate | | ngle Ga ning W | | Double Gate Opening Widths | | | |
|----------------|-----|-------------------|------|-------------------------------|------|----------|--|
| Style | 72" | 96″ | 120″ | 144" | 192″ | 240" | |
| Designer Fence | ~ | ~ | ~ | ~ | ~ | ~ | |
| Superior | ~ | / | ~ | ~ | ~ | ~ | |
| Superior II | ~ | ~ | ~ | ~ | ~ | ~ | |
| Tri-Max | ~ | ~ | ~ | ~ | ~ | ~ | |
| Tri-Max II | ~ | / | ~ | ~ | ~ | ~ | |

- · Powder Coated Aluminum Frame
- · Vinyl In-Fill
- · Aluminum 6" Posts (.185" Wall): Gate Posts
- · Gates available in 72", 84", & 96" heights

WELDED ALUMINUM FRAME GATES



| Gate | | Single ening | | | Double Gate Opening Widths | | | |
|---------------------------------|-----|-----------------|-----|--------------------------|-------------------------------|---|---|------|
| Style | 72" | 84" | 96" | 96" 120" 144" 168" | | | | 240" |
| Majestic | ~ | ~ | ~ | • | ~ | ~ | ~ | ~ |
| Superior | ~ | ~ | ~ | ~ | ~ | ~ | ~ | ~ |
| Tri-Max | ~ | ~ | ~ | ~ | ~ | ~ | ~ | ~ |
| Tri-Max w/Spindle Topper | ~ | / | ~ | ~ | ~ | ~ | ~ | ~ |

- · Powder Coated Aluminum Frame
- · Vinyl In-Fill
- · Aluminum 6" Posts (.185" Wall): Gate Posts
- · Gates available in 72", 84" & 96" heights
- · Gate openings of 60" and 120" are available for some models and heights.

GATE HARDWARE

HINGES



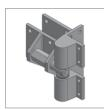
Residential Hinge



Tru-Close Hinge



Commercial Hinge for Post & Rail or Aluminum Frame Gates



HD Adjustable Hinge for 1-1/2" Gate Side



Adjustable Bollard Hinge for 6-5/8" Round Posts



Mocha and Tan are available for **select** products. Please contact customer service for availability.

LATCHES



Residential Latch



Magna Latch Vertical Pull 6"



Magna Latch Vertical Pull 20-1/4"



Lokk Latch




Lokk Latch Deluxe



Commercial Latch for Post & Rail

CANEBOLT



Canebolt (Drop Pin Kit)





ACCESSORIES IIIII



VINYL POST CAPS







Gothic Cap



Ball Cap



Trim Cap



Internal Flat Cap (For Post & Rail)




Mocha and Sienna are available for select products. Please see individual product pages for availability.

MAGENA STAR POST CAPS

Magena Star Ornamental Low Voltage and Solar Lights. Visit magenastar.com for more information and to see additional styles.



Ornamental Low Voltage 4"



Ornamental Solar 4"



Ornamental Low Voltage 5"



Ornamental Solar 5"



Mocha is available for **select** products. Please see individual product pages for availability.

TOOLS



Template Kit



Notching Tool



Rail Removers





DSI FAMILY OF PRODUCTS



















